VITA MFT®

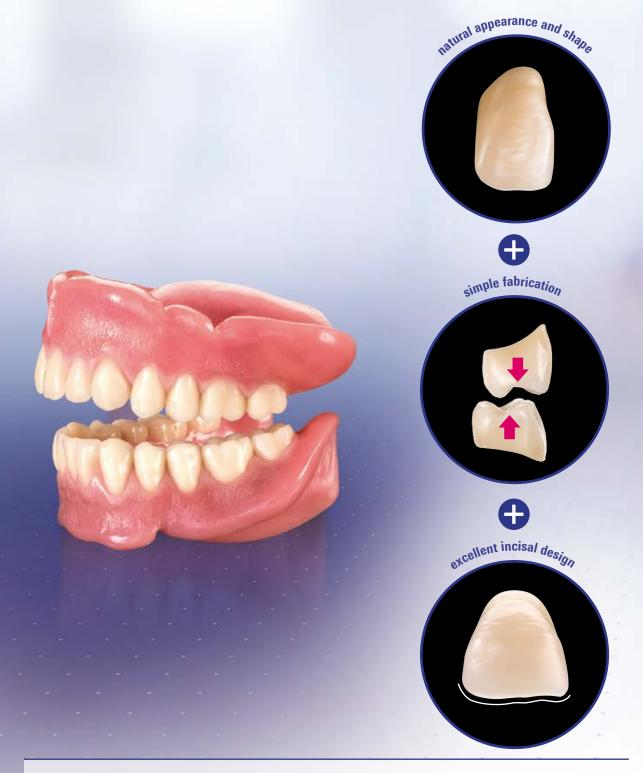
Easy setup, reliable in function and esthetics



Date of issue 2022-09

VITA

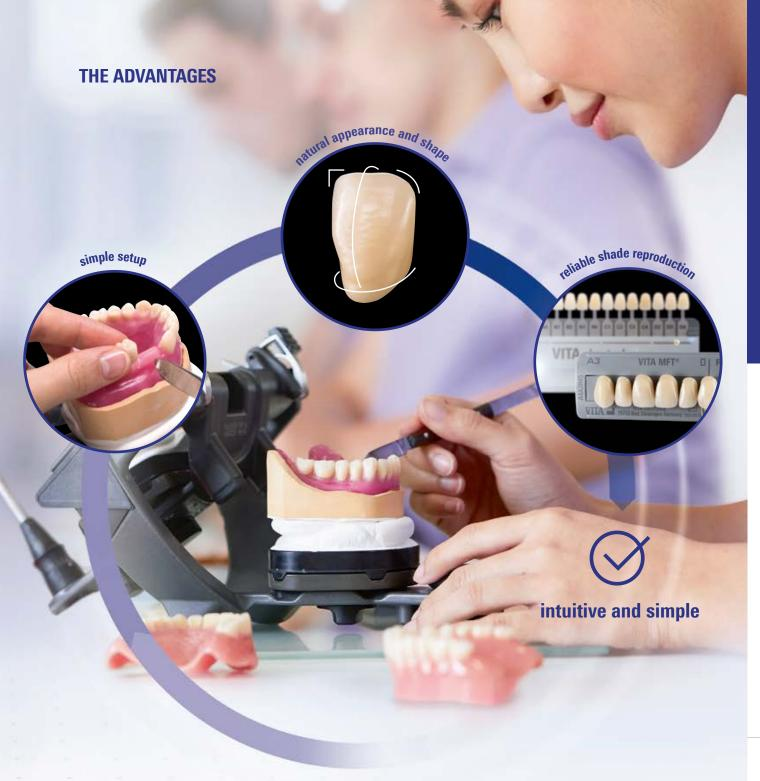
100% ECONOMICAL, 100% VITA QUALITY



CONCEPT AND BENEFITS

VITA MFT® are denture teeth that are made of HC polymer for solid, standard prosthetics and enable efficient and reliable reproduction of shape, shade and function.





Simple setup

Setup is easy and intuitive, according to the cogwheel principle

through function-optimized occlusal surface design

Solid esthetics

 Achieve secure, solid, esthetic results thanks to natural appearance and shape

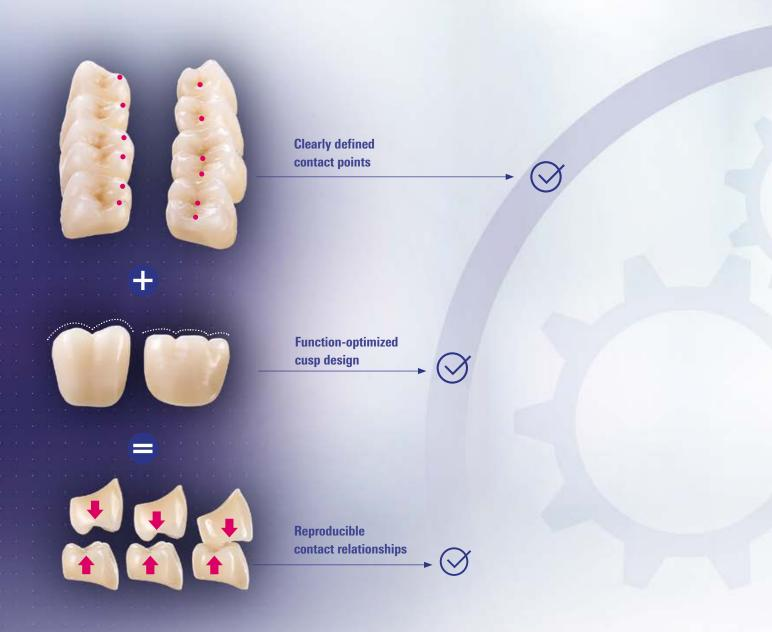
Reliable shade reproduction

 Reproduce tooth shades reliably thanks to good shade accuracy with VITA shade standards

Optimized basal design

• for reduced grinding effort

THE VITA MFT®-COGWHEEL PRINCIPLE FOR NEAR-AUTOMATIC OCCLUSION

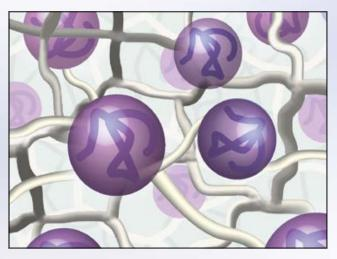


The VITA MFT cogwheel principle

- simplifies the setup of dentures
 by predefining contact points for near-automatic occlusion
- provides a high degree of setup reliability
 through function-optimized occlusal surfaces for a controlled-centric occlusion
- enables a high degree of standardization thanks to consistently reproducible contact relationships









1. Solid material quality For good durability

The proven VITA HC polymer material (Highly Cross-Linked Polymer) has a highly cross-linked matrix of MMA and cross-linked monomers. Thanks to its high level of cross-linking, this polymer material demonstrates good mechanical stability and surface resistance.





2. German dental development For solid prosthetic results

VITA MFT is developed by German engineers (Bad Säckingen, Germany) in collaboration with dental technicians worldwide. The tooth design fulfills all key requirements of shape, shade and function. The occlusal surfaces - designed according to the cogwheel principle - enable a near-automatic occlusion for the efficient and reliable fabrication of dentures.







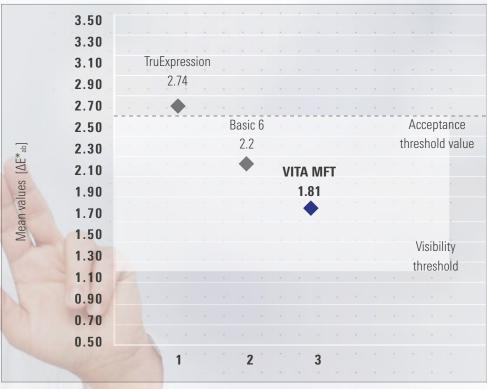
3. Tested fabrication procedures For consistently reliable quality

To guarantee consistently high quality, the manufacturing procedure for VITA MFT is tested and certified according to EN ISO 13485. The teeth are fabricated by specially trained personnel, according to German quality standards of production and design. In this way, a high level of production and process mastery is ensured and maintained.

EXCELLENT SHADE ACCURACY TO THE SHADE G

Shade match with VITA classical A1–D4® shade standard





Tooth lines

Graphic: Mean value of the shade correspondence/deviation of the above mentioned tooth lines for the VITA classical A1-D4® shade scale in shades A1, A3 and C3. The measurements were conducted on randomly selected anterior tooth sets (tooth 21, 22) in the geometries specified below and in the shades A1, A3, C3 conducted via an electronic tooth shade meter (Shadepilot by DeguDent). The numeric value ΔE* ab = 1.2 was selected for the perceptibility threshold (visibility threshold) and ΔE* ab = 2.7 was selected for the acceptance threshold in accordance with ISO/TR 28642:2016. Source: Johannes Gutenberg University of Mainz, Dr. M.Sc. Christopher Igiel, Report 04/18 ([1], see reverse side of prospectus).

Specification of the investigated tooth lines*:

TruExpression, Geometry: 42F; Basic 6, Geometry: A 10; VITA MFT, Geometry: T46

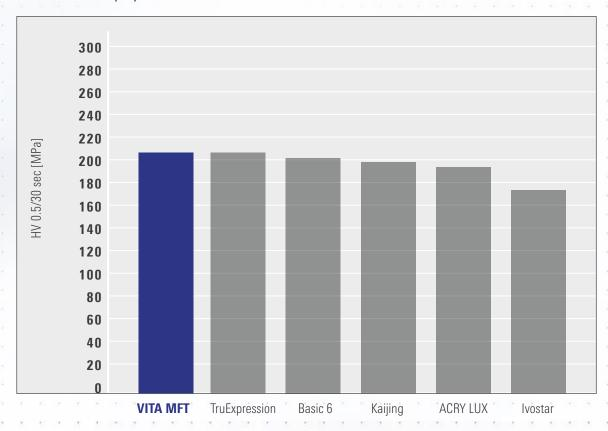
*) Note: The results only allow an initial statement about the trend, as shades can deviate, depending on the geometry and production batch of the respective tooth line.

VITA MFT

- enables reliable shade reproduction thanks to superior shade accuracy with VITA classical A1-D4® and VITA SYSTEM 3D-MASTER shades
- shows the ideal shade match on average in the test for A1, A3 and C3 of all investigated anterior tooth lines
- · ensures patient-focused restoration thanks to natural and appropriate tooth shades

GOOD MECHANICAL RESISTANCE

Vickers hardness (HV)



Graphic: The results graph shows the mean values from the three measurements for each tooth line. In the test machine, three hardness indentations were applied to polished and embedded tooth sections with a test force of 5 Newton (N) for 30 seconds. After measuring the indentation diagonals, the hardness was calculated in megapascals (MPa). This test was carried out in accordance with ISO 6507-1.

Source: Internal study, VITA R&D, Report 04/18 ([2]), see back of prospectus).

Specification of the tested tooth lines:

VITA MFT, Geometry: S50; TruExpression, Geometry: 62 G; Basic 6, Geometry: L06; Kaijing, Geometry: C4 M; ACRY LUX, Geometry: L4; Ivostar, Geometry: 34

VITA MFT

• achieves a good value in the Vickers hardness test

in a comparison group with a comparable level of hardness overall

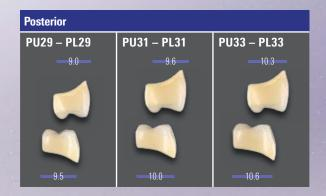
a high level of mechanical resistance can be expected

thanks to the cross-linked matrix made from MMA and cross-linked monomers

SHADES AND MOULDS



Available shades				
VITA SYSTEM 3D-MASTER®				
0M1				
0M3				
2M1				
2M2				
3M2				
3R2.5				
4M2				
1M1				
2L1.5				
3L2.5				
3M3				
-				
3L1.5				
4L1.5				
5M1				
3M1				
_				
3L1.5				



^{*)} The VITA MFT classical shades specified with " \sim " are the closest possible approximation to the VITA SYSTEM 3D-MASTER shades

^{**)} L37LN tooth geometry with longer tooth neck

RECOMMENDED COMBINATIONS AND INDICATIONS

VITA MFT Anterior		M	TA FT erior
UJ / No.	LJ / No.	UJ / No.	LJ / No.
mm	mm	mm	mm
040 40.0	L33 32.6	PU29 28.8	PL29 29.6
044 43.9	L34 34.0	PU29 28.8	PL29 29.6
049 49.2	L40 39.5	PU33 33.0	PL33 33.6
T41 40.5	L33 32.6	PU29 28.8	PL29 29.6
T43 43.3	L34 34.0	PU31 30.6	PL31 31.1
T46 46.1	L37 36.8	PU31 30.6	PL31 31.1
T49 48.8	L40 39.5	PU33 33.0	PL33 33.6

VITA MFT Anterior		М	TA FT erior
UJ / No.	LJ / No.	UJ / No.	LJ / No. proces mm
R42 42.1	L34 34.0	PU29 28.8	PL29 29.6
R45 44.5	L37 36.8	PU31 30.6	PL31 31.1
R47 46.6	L37 36.8	PU33 33.0	PL33 33.6
S47 46.8	L40 39.5	PU33 33.0	PL33 33.6
\$50 49.7	L40 39.5	PU33 33.0	PL33 33.6

Upper jaw (UJ) / Lower jaw (LJ)

©	VITA MFT
Full dentures	•
Partial dentures	•
Hybrid dentures	0
Implant-retained dentures	0
Gerontoprosthetics	0

• recommended O possible

ASSORTMENTS AND STORAGE



VITA MFT mould chart

Handy metal case with all moulds for tooth selection:

• VITA MFT Anterior and Posterior

VITA MFT tooth storage

S2 storage:

- 72 sets / 432 anteriors*
- 48 sets / 384 posteriors*

S4 storage:

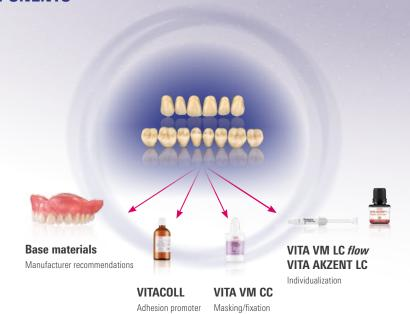
- 96 sets / 576 anteriors
- 144 sets / 1152 posteriors



We are also happy to create a tooth storage system according to your individual specifications.



SYSTEM COMPONENTS



IDEAL SOLUTIONS FOR THE TREATMENT WORKFLOW

Moulding/ model fabrication



 When taking situational/functional impressions, use appropriate impression trays and impression materials.

Shade determination*



 For the shade determination of the remaining dentition, use VITA Easyshade V or a VITA shade guide.

Model analysis/ mould selection



• Use the VITA mould chart after the model analysis of the tooth shape(s) to **select the appropriate** VITA denture teeth.

Wax setup



Use appropriate wax and processing tools for the wax setup and chewing simulation.

Bonding



For a secure bond of VITA denture teeth to the base materials, use the **adhesive agent VITACOLL**.

Base fabrication



 Use the cold/hot polymerizate recommended by VITA for the fabrication of the base, e.g., using an injection or pressure-packing technique.

Finishing



 For fabrication, use suitable polishing instruments, and for individualization, the VITA VM LC flow veneering composite and VITA AKZENT LC stains.

^{*)} Visual or technical shade determination only takes place if there is any remaining natural dentition.

WE ARE HAPPY TO HELP

> More information about the products and processing is also available at **www.vita-zahnfabrik.com**

Hotline Sales Support

Ms. Carmen Holsten and her team in the Internal Sales Department will be glad to assist you with orders or questions about delivery, product data and marketing materials.

Phone +49 (0) 7761 / 56 22 84 Fax +49 (0) 7761 / 56 22 99 8 a.m. to 5 p.m. CET E-mail: info@vita-zahnfabrik.com

©

Technical Hotline

If you have technical questions concerning VITA DENTURE SOLUTIONS, you can contact Dr. Michael Tholey and his technical service team.

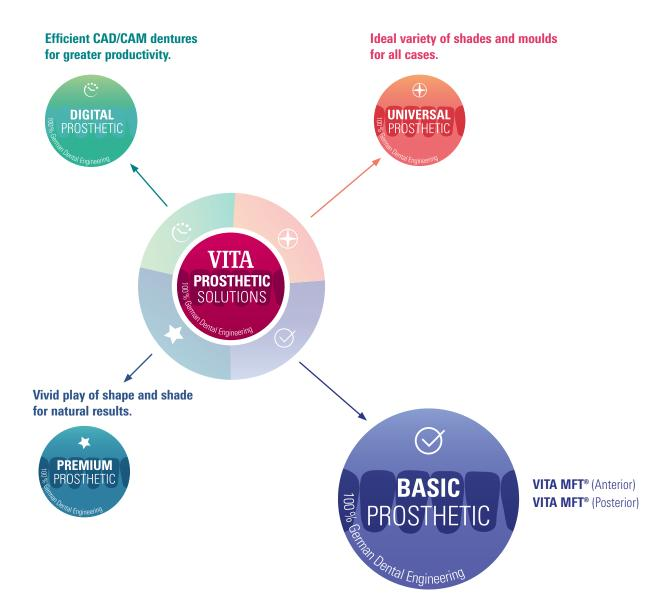
Phone +49 (0) 7761 / 56 22 22 Fax +49 (0) 7761 / 56 24 46 8 a.m. to 5 p.m. CET E-mail: info@vita-zahnfabrik.com

> Additional international contact information can be found at www.vita-zahnfabrik.com/contacts



VITA PROSTHETIC SOLUTIONS –

For ideal dental prosthetics: natural, reliable, rich in variation.



> Solid, standard dentures with excellent cost efficiency.

Solid standard prosthetic at fair prices

VITA BASIC PROSTHETIC offers you HC polymer teeth for the economical fabrication of solid, standard restorations for full and partial dentures at a fair price.

Additional information on VITA MFT can be found at: www.vita-zahnfabrik.com/prosthetics

1. Bibliography

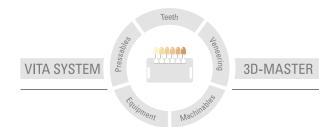
Shade measurements for prosthetic teeth, University of Mainz
Dr. M.Sc. Christopher Igiel, Research Associate,
Johannes Gutenberg University of Mainz, Polyclinic for Prosthetics,
Mainz, Report: 04/2018

2. Internal studies, VITA R&D:
VITA Zahnfabrik H. Rauter GmbH & Co. KG
Research and Development Division
Spitalgasse 3
79713 Bad Säckingen
Dr. Stefan Aechtner, Project Manager for Material Development, Bad Säckingen

For detailed test data, see technical and scientific documentation

for VITA denture teeth;

Download via www.vita-zahnfabrik.com/prosthetics



Please note: Our products must be used in accordance with the instructions for use. We accept no liability for any damage resulting from incorrect handling or usage. The user is furthermore obliged to check the product before use with regard to its suitability for the intended area of applications. We cannot accept any liability if the product is used in conjunction with materials and equipment from other manufacturers that are not compatible or not authorized for use with our product and this results in damage. The VITA Modulbox is not necessarily a component of the product. Date of issue of these instructions for use: 2022-09

After the publication of this information for use, any previous versions become obsolete. The current version can be found under www.vita-zahnfabrik.com

VITA Zahnfabrik is certified, and the following products bear the mark $C \in 0.124$:

VITA MFT®, VITACOLL®, VITAFOL® H, VITAVM® LC, VITA AKZENT® LC and VITAVM® CC

The products/systems of other manufacturers mentioned in this document are registered $\label{eq:condition} % \begin{center} \begin{center}$

trademarks of the respective manufacturers.

MD



www.vita-zahnfabrik.H. Rauter GmbH & Co.KG
Spitalgasse 3 · D-79713 Bad Säckingen · Germany
Tel. +49(0)7761/562-0 · Fax +49(0)7761/562-299
Hotline: Tel. +49(0)7761/562-222 · Fax +49(0)7761/562-446
www.vita-zahnfabrik.com · info@vita-zahnfabrik.com

facebook.com/vita.zahnfabrik